Specification for Speaker	Page	2/9
	Revision No.	1.1
Model No. : KP3642SP5-5370	Drawing No.	KFC5370

## **CONTENTS**

- 1. Scope
- 2. General
- 3. Electrical and Acoustic Characteristics.
- 4. Reliability Test
- 5. Measurement Block Diagram & Response curve
- 6. Structure
- 7. Dimensions
- 8. Packing
- 9. Revision

	Specification for Speaker	Page	3/9
Model No. : KD26422D5_5270	Revision No.	1.1	
	o. : KP3642SP5-5370	Drawing No.	KFC5370

#### 1. Scope

This specification is applied to the dynamic speaker which is used all of the electrical acoustic product.

- -- compact, rich sound
- -- applications: mobile phone, PDA, notebook computer, etc. ..

#### 2. General

2.1 Out-Diameter : 36 mm
2.2 Height : 5 mm
2.3 Weight : 8.1 g
2.4 Operating Temperature range:

-30~+70°C without loss of function

2.5 Store Temperature range:

-40~+85℃ without loss of function

#### 3. Electrical and Acoustic Characteristics.

Test condition: 15 ~ 35 °C, 25% ~ 85% RH, 860~1060 mbar

No	Items	Specification			
1	Impedance	8 Ω ± 15% (1Vrms at 1KHz)			
2	Sound Pressure Level	93 dB ± 3dB (0.1W/0.1M at 0.8,1.0.1.5,2kHz average)			
3	Resonance Frequency	400 Hz ± 20% 1.0V			
4	Frequency Range	Fo ~20KHz			
5	Input Power	Rated 0.5 W / Max. 0.8 W			
6	Distortion	<5% Max. at 1kHz/2Vrms			
7	Buss and Rattle	Should not be audible buzzes, rattles when the 2V sine wave signal swept at frequency range.			
8	Polarity	When supplied plus D.C. voltage to (+) terminal, the cone diaphragm must move to forward.			

	Specification for Speaker	Page	4/9
Model No. : KD26422D5_5270	Revision No.	1.1	
	. : KP3642SP5-5370	Drawing No.	KFC5370

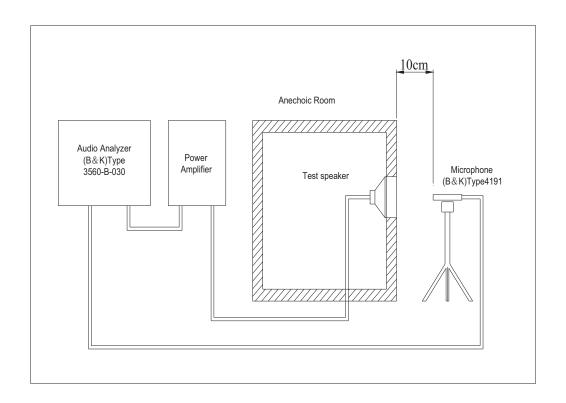
## 4. Reliability Test

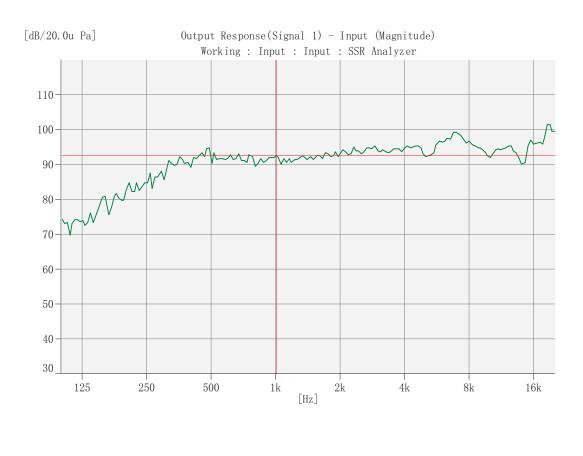
After test(1~7item), the speaker S.P.L . difference shall be within  $\pm 3 dB$ , and the appearance not exist any change to be harmful to normal operation (e.g. cracks,rusts,damages and especially distortion).

No	Items	Specification		
1	High Temperature Test	After being placed in a chamber with +85±3 ℃ for 96 hours and then being placed in natural condition for 1 hour, speaker shall be measured.		
2	Low Temperature Test	After being placed in a chamber with -40±3 ℃ for 96 hours and then being placed in natural condition for 1 hour, speaker shall be measured.		
3	Humidity Test	After being placed in a chamber with 85 to 90%R.H. at +40±2 °C for 96 hours and then being placed in natural condition for 1 hour, speaker shall be measured.		
4	Thermal Shock Test	After being placed in a chamber at +70°C for 1 hour, then speaker shall be placed in a chamber at -30°C for 1 hour(1 cycle is the below diagram).  After 6 above cycles, speaker shall be measured after being placed in natural condition for 1 hour.  20 Sec.  +70°C  -30°C  1 hour 1 hour		
5	Vibration Test	After being applied vibration of amplitude of 1.5mm with 10 to55Hz band of vibration frequency to each of 3 perpendicular directions for 1 hour, then placed in natural condition for 1 hour, speaker shall be measured.		
6	Drop Test	The speaker when mounted in the jig which weight 85g~100g, shall with stand 15 times random drops from a height of 1.5 meter to a concrete floor faced with 5mm thick hard wood board.and be nothing mechanical damage.		
7	Load test	After being applied loading white noise with input power 0.5W(2Vrms.) for 96 hours, then placed in natural condition for 1 hour, speaker shall be measured.		
8	Insulation test	When they are measured with DC 100V the insulation resistance between v.c. terminal and frame must be more than 1 $M\Omega$		

Specification for Speaker	Page	5/9
openioalien ter opeaker	Revision No.	1.1
Model No. : KP3642SP5-5370	Drawing No.	KFC5370

## 5. Measurement Block Diagram & Response curve





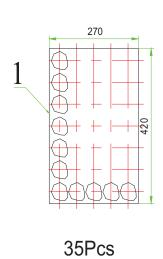
					0./0			
Specification for Speaker				Page	6/9 1.1			
Mod	el No. : KP3642SP5-53	Revision No.	KFC5370					
	6. Structure							
	1 2 3		4 5	8	6			
8	Screen	1	unwoven fabric					
7	Terminal	1	FR-4 Epoxy					
6	Frame	1	SPC					
5	Magnet	1	Nd-Fe-B					
4	Plate	1	SPC					
3	Diaphragm	1	PEN					
2	Voice Coil	1	Copper					
1	Gasket	1	Paper					
No.	Part Name	Q'ty	Material	Re	marks			

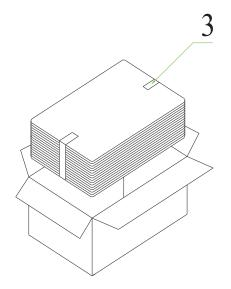
Specification for Speaker		Page	7/9
		Revision No.	1.1
Model No.	: KP3642SP5-5370	Drawing No.	KFC5370

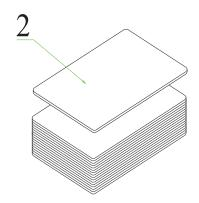
# 7. Dimensions 周 年 Ф36 Ф17 Ф31.5 FIRST ANGLE PROJECTION UNIT : mm Tolerance : $\pm 0.2$

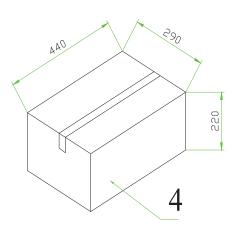
Specification for Speaker	Page	8/9
	Revision No.	1.1
Model No. : KP3642SP5-5370	Drawing No.	KFC5370

## 8. Packing









QTY: 700Pcs 440 x290 x220

0/0							
Specification for Speaker  Page 9/  Page 9/							
Model No. : KP3642SP5-5370 Revision No. 1. Drawing No. KFCs			1.1 KEC5				
				Drawing No.	KICO	370	
9. Revision							
Rev. No.	DATE	PAGE	DESCRIPTION			ВОМ	
1.0	2009.09.24		Primary				
1.1	2010.07.01		Wire change				